

5 Energy Way, P.O. Box 1019, West Warwick, RI 02893 USA Tel. 800-424-9850/401-823-5200 • Fax 401-823-8723 • Email info@advintcorp.com • Internet http://www.advintcorp.com

## .050" (1.27mm) Pitch Board to Board Interconnections



#### Features:

- Sockets and adapters are designed in mating pairs.
- .050" (1.27mm) and .100" (2.54mm) centers spacing row to row.
- High reliability screw machine terminals with closed end construction for 100% antiwicking of solder.
- For surface mount board to board options consult factory.

### **Terminals and Contacts:**

Terminal: Brass - Copper Alloy (C36000),

ASTM-B-16

Contact: Beryllium Copper - Copper Alloy

(C17200), ASTM-B-194

### Plating:

Terminal: Gold over Nickel or

Tin-Lead over Nickel

Contact: Gold over Nickel or Tin-Lead over Nickel

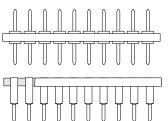
### **Body Material:**

**Molded -** Glass Filled Thermoplastic Polyester (P.B.T.), U.L. Rated 94V-O, -60°C to 140°C (-76°F to 284°F)

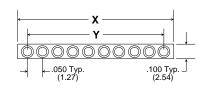
**High Temp. Molded -** High temp. glass filled thermoplastic, U.L. Rated 94V-O, -60°C to 260°C (-76°F to 500°F)

**Peel-A-Way® -** Polyimide Film, Temp. range -269°C to 400°C (-452°F to 752°F)

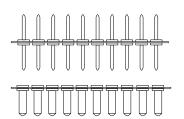
# Molded Adapter & Socket



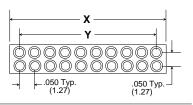
#### Single Row SDA, NBA, KBA - Male / SDS, KBS - Female



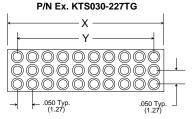
#### Peel-A-Way<sup>x</sup> Adapter & Socket



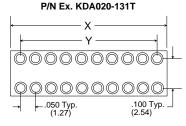
Dual Row .050" (1.27mm) Spacing Row to Row KNA, DDA - Male / DDS, KNS - Female



# Triple Row KTA - Male / KTS - Female



#### Dual Row .100" (2.54mm) Spacing Row to Row DAD, KDA - Male / DD, KDD - Female



### Molded

# of Pins Per Row	Х	Υ
10	.550 (13.97)	.450 (11.43)
20	1.050 (26.67)	.950 (24.13)
30	1.550 (39.37)	1.450 (36.83)
40	2.050 (52.07)	1.950 (49.53)
50	2.550 (64.77)	2.450 (62.23)

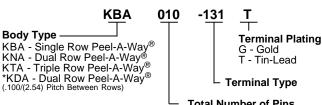
### Peel-A-Way®

# of Pins Per Row	Х	Υ	
10	.650 (16.51)	.450 (11.43)	
20	1.150 (29.21)	.950 (24.13)	
30	1.650 (41.91)	1.450 (36.83)	
40	2.150 (54.61)	1.950 (49.53)	
50	2.650 (67.31)	2.450 (62.23)	

lengths consult factory.

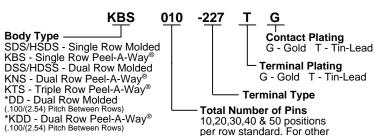
Multiply number of rows times number of pins per row for total pin count to order.

#### **How To Order - Male**



**Total Number of Pins** 10,20,30,40 & 50 positions per row standard. For other lengths consult factory.

## **How To Order - Female**

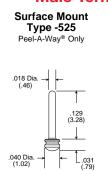


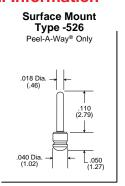
Peel-A-Way® covered by patent rights issued and/or pending.

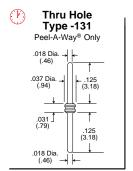


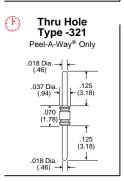
## .050" (1.27mm) Pitch Board to Board Interconnections

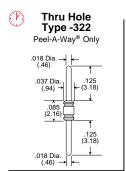
### **Male Terminal Information**

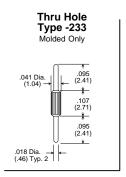




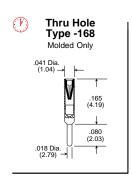


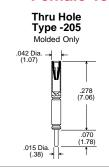


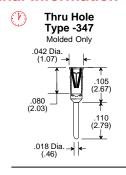




### **Female Terminal Information**







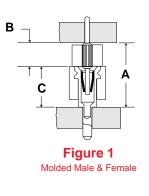


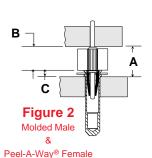
Quick turn delivery available on standard terminal types.

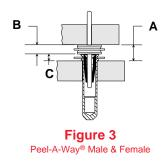
5 Energy Way, P.O. Box 1019, West Warwick, RI 02893 USA Tel. 800-424-9850/401-823-5200 • Fax 401-823-8723 • Email info@advintcorp.com • Internet http://www.advintcorp.com

# .050" (1.27mm) Pitch Board to Board Interconnections

### **Thru Hole Male & Female**







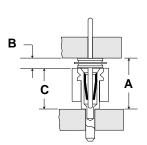
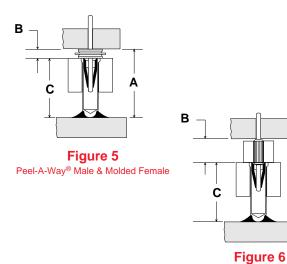


Figure 4 Peel-A-Way® Male & Molded Female

Molded Male & Female

### **Thru Hole Male & Surface Mount Female**



Order One Each Male & Female To Get the Required "A" Dim.

		Order One Lacif Male & Female 10 Oet the Required A Dini.				
В	С	Α	Male Part #	Female Part #	Fig. #	
.031 (.79)	.015 (.38)	.046 (1.17)	KBA020-131G	KBS020-227TG	3	
.070 (1.78)	.015 (.38)	.085 (2.16)	KBA020-321G	KBS020-227TG	3	
.085 (2.16)	.015	.100 (2.54)	KBA020-322G	KBS020-227TG	3	
.107 (2.71)	.015 (.38)	.122 (3.09)	NBA020-233G	KBS020-227TG	2	
.031 (.79)	.112 (2.84)	.143 (3.63)	KBA020-131G	SDS020-557TG	4	
.031 (.79)	.118 (3.00)	.149 (3.79)	KBA020-131G	SDS020-551TG	5	
.070 (1.78)	.112 (2.84)	.182 (4.62)	KBA020-321G	SDS020-557TG	4	
.070 (1.78)	.118 (3.00)	.188 (4.78)	KBA020-321G	SDS020-551TG	5	
.031 (.79)	.161 (4.09)	.192 (4.88)	KBA020-131G	SDS020-553TG	5	
.031	.165 (4.19)	.196 (4.98)	KBA020-131G	SDS020-168TG	4	
.085 (2.16)	.112 (2.84)	.197 (5.00)	KBA020-322G	SDS020-557TG	4	
.085 (2.16)	.118 (3.00)	.203 (5.16)	KBA020-322G	SDS020-551TG	5	
.107 (2.71)	.112 (2.84)	.219 (5.55)	SDA020-233G	SDS020-557TG	1	
.107 (2.71)	.118 (3.00)	.225 (5.71)	NBA020-233G	SDS020-551TG	6	
.070 (1.78)	.161 (4.09)	.231 (5.87)	KBA020-321G	SDS020-553TG	5	
.070 (1.78)	.165 (4.19)	.235 (5.97)	KBA020-321G	SDS020-168TG	4	
.085 (2.16)	.165 (4.19)	.250 (6.35)	KBA020-322G	SDS020-168TG	4	
.085 (2.16)	.161 (4.09)	.246 (6.25)	KBA020-322G	SDS020-553TG	5	
.071 (2.71)	.165 (4.19)	.272 (6.91)	NBA020-233G	SDS020-168TG	1	
.031 (.79)	.278 (7.06)	.309 (7.85)	KBA020-131G	SDS020-205TG	4	
.070 (1.78)	.278 (7.06)	.348 (8.84)	KBA020-321G	SDS020-205TG	4	
.085 (2.16)	.278 (7.06)	.363 (9.22)	KBA020-322G	SDS020-205TG	4	
.107 (2.71)	.278 (7.06)	.385 (9.77)	NBA020-233G	SDS020-205TG	1	

20 Position Single Row Part Numbers Shown For Additional Ordering Information See Page 114

If required "A" dimension is not shown, consult factory.

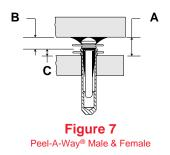


# Board to Board Interconnections

5 Energy Way, P.O. Box 1019, West Warwick, RI 02893 USA Tel. 800-424-9850/401-823-5200 • Fax 401-823-8723 • Email info@advintcorp.com • Internet http://www.advintcorp.com

# .050" (1.27mm) Pitch Board to Board Interconnections

#### **Surface Mount Male & Thru Hole Female**



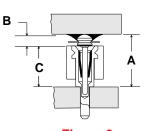


Figure 8
Peel-A-Way® Male & Molded Female

#### **Surface Mount Male & Female**

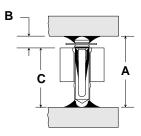


Figure 9
Peel-A-Way® Male & Molded Female

### Order One Each Male & Female To Get the Required "A" Dim.

В	С	Α	Male Part #	Female Part #	Fig. #
.031 (.79)	.015 (.38)	.046 (1.17)	KBA020-525G	KBS020-227TG	7
.050 (1.27)	.015 (.38)	.065 (1.65)	KBA020-526G	KBS020-227TG	7
.050 (1.27)	.118 (3.00)	.168 (4.27)	KBA020-526G	SDS020-551TG	9
.031 (.79)	.161 (4.09)	.192 (4.88)	KBA020-525G	SDS020-553TG	9
.031 (.79)	.165 (4.19)	.196 (4.98)	KBA020-525G	SDS020-168TG	8
.050 (1.27)	.161 (4.09)	.211 (5.36)	KBA020-526G	SDS020-553TG	9
.050 (1.27)	.165 (4.19)	.215 (5.46)	KBA020-526G	SDS020-168TG	8
.031 (.79)	.278 (7.06)	.309 (7.85)	KBA020-525G	SDS020-205TG	8
.050 (1.27)	.278 (7.06)	.326 (8.33)	KBA020-526G	SDS020-205TG	8

20 Position Single Row Part Numbers Shown For Additional Ordering Information See Page 114

If required "A" dimension is not shown, consult factory.